

ACCENT HOUSING - FIRE RISK ASSESSMENT



Region: South

Scheme Name: Tutsham Court

Scheme Address: 1-22 Tutsham Court

Kennington, Ashford. Kent

TN24 9JS

Date of Assessment: 01/11/2023

Date of Next Assessment: 10/11/2026

FRA Frequency: 3 Year Re-Assessment

Fire & Safety Assessor Gary Bredin

This Fire Risk Assessment has been conducted upon the instruction of Accent Housing.

Scheme Details		Tutsham Court
Region:		South
Scheme Name:		Tutsham Court
Site Address:	Street:	1-22 Tutsham Court
	Town:	Kennington, Ashford. Kent
	Post Code:	TN24 9JS
Block & Asset No.		Block 1-22 Asset No.24910
Scheme Tel. No:		-
Date of this Assessment		01/11/2023
Date of Next Review		10/11/2026
Fire Risk Assessment Frequency		3 Years
Health & Safety Assessment Frequenc	y	3 Years
Purpose of Fire Risk Assessment		3 Year Re-Assessment
Fire & Safety Assessor		Gary Bredin
Director of Customer Experience		Louise Graham Smith
Customer Partnership Manager		Laura Dillon
Contract Manager		Adam Rickard
Scheme Manager/Customer Partner		Helena O Neil
Other staff in attendance		None
Use of Building		General Needs
Approximate Number of occupants		30+
Occupancy Profile		Families
Familiarity of the occupants		Slightly Familiar
Likely state of the Occupants		Alert
PEEPs in place where necessary		N/A
Number of on-site Accent staff		None
		Contract cleaners in common
Number of other (non-Accent) staff		areas
Support Agency (Supported Housing)		N/A
Current Evacuation Strategy.		Stay Put (Delayed) Evacuation
Evidence that residents have been not	ified of the	Advice notices displayed in
evacuation procedure		common areas
History of fires in the building		None
Business Continuity Plan in place?		Yes
		Type 1 (Common Parts Only -
Scope of Assessment		Non Destructive)
Applicable Fire Safety Guidance		LACORS Guide
		Purpose-built flats guide

Building Details	Tutsham Court
Construction Date	1996
	Joisted or Load Bearing Masonry
Construction Type	(Traditional)
Roof Finish	Pitched-Clay Tile
External Wall Finish	Brick
	Concrete
Are there any areas of external wall cladding	N/A
Are there any balconies	Yes
Conversion or purpose-built	Purpose Built
Number of flats (self-contained)/rooms (HMOS, shared	20 maisonettes, 10 accessed
houses)	from third storey staircase lobby
Number of storeys above ground	Four
Number of storeys below ground	None
Is there a habitable basement?	N/A
Number of internal Staircases per Block	
(protected or unprotected?)	One-Protected
Number of External Staircases per Block	None
External Balcony part of escape route?	Yes
	Five enclosed staircases to the
	front of the building. Each
	staircase gives access to a
	landing servicing two
Unusual features	maisonettes.
Building complexity	Simple
Building Access Conditions for Fire Brigade	Vehicular Access to one or more
	elevations
Surroundings: Residential/Commercial	Residential
Fire Provision Currently in P	
Fire Detection and Warning System	Flats only
Grade of fire alarm	Grade D
Category of fire alarm	LD3 Minimum Protection
Additional Comments:	-
Evacuation Alert System (EAS)	No
Additional Comments:	-
Emanus di abtina Provinta	Non Maintained System -
Emergency Lighting Provision	Common Areas
Additional Comments:	-
Portable Fire Extinguishers	None fitted
Additional Comments:	-
Fixed Fire Fighting Installations	None fitted
Additional Comments:	-

		Sigr	nificant Findings - Fire				
	Tutsham Court				01/11/2023		
Action Ref:	Potential Area of Fire Risk	Yes-No-N/A	Observation/Comments/ Actions Required	Risk Rating	Target Completion Date	Referred To:	
			Fire Hazards				
1	Electrical Sources of Ignition:						
1.1	Electrical Installation within common areas (Fixed Wiring, sockets, switches, light fittings) in good condition and no obvious damage	ON	All common area sockets and fittings in a satisfactory condition at the time of inspection.But Items are being stored next to these cupboards restricting access to the Fuse box. Doors also left open.	рөМ	1/12/23	Partnership Manager 1	
1.2	Valid Electrical Installation Condition Reports held on file.(Common Areas)	Yes	Commission an electrical safety inspection completed and uploaded to the property file.	-			
1.3	Valid Electrical Installation Condition Reports held on file. (General Needs Flats)	Yes		ı			
1.4	Electrical App/PA Testing - all portable appliances tested within past 12 months	N/A	PAT not required, no portable electrical equipment in communal areas	-			
1.5	Absence of trailing leads and adapters	Yes		-			
1.6	Mobility Scooters - Stored/charged in common areas, purpose built store/resident flat	Other	No evidence of any Mobility Scooters being stored or charged on this site at the time of this inspection.	•			
2	Smoking:						
2.1	Are there any risks associated with smoking in the building?	8 N	No smoking policy within common areas	•			
3	Arson:						
3.1	Adequate security against arson?	Yes	Building secure - Intercom door entry system with trade button access.	1			

3.2	Is there an absence of unnecessary fire load	رم	All external common areas clear at time of		
3.2	•	Yes	inspection		
_	in close proximity to building?		Inspection		
4	Heating Installations (Portable/fixed)				
	Gas Installations - Common Areas & Gener	al Ne			
4.1	If portable heaters are used, are there	N/A	No portable heaters permitted in communal areas		
	suitable controls?	Z			
4.2	Are fixed heating installations subject to	Yes			
	regular maintenance?	Ж		•	
4.3	Valid LGSC held on file for each residential	SS			
	flat that contains gas appliances.	Yes		•	
5	Cooking:				
5.1	Are reasonable measures taken to prevent	A	No communal cooking areas		
	fires as a result of cooking?	N/A	Ŭ	•	
5.2	Where there is extraction ventilation in				
	communal kitchens are filters changed/	N/A			
	cleaned and ductwork cleaned regularly?	_			
6	Lightning Protection System:				
6.1	Does the building have a lightning protection		According to the lightning protections regulations		
	system, If so, is it adequately maintained?		(as satiated in the RC 35 'Protection of buildings		
	, , , , , , , , , , , , , , , , , , , ,	N/A	against lightning strikes'), it is not a legal		
		_	requirement for buildings to be fitted with lightning		
			protection.		
7	Housekeeping:		IF. O.		
7.1	Is the standard of housekeeping adequate?	es			
	in the standard of medicinesping adoquate.	Ye		•	
7.2	Are all electrical/intake/service cupboards		All cupboards secure and clear at time of		
	secure and free from general waste,	S	inspection		
	contractors waste and residents personal	Yes		•	
	items.				
7.3	Are combustible materials separated from	(0			
'.5	ignition sources and stored appropriately?	Yes		•	
7.4	Are unnecessary accumulations of				
'.4	· ·	Yes		•	
	combustible materials or waste avoided?				

7.5	Are hazardous materials stored appropriately (i.e. oxygen cylinders, flammable materials, explosive products, oxidising products, aerosols)	N/A	No hazardous materials stored on site.	ı		
8	Furniture/furnishings on escape routes and	oth	er communal areas:			
8.1	Furniture/furnishings in good condition, fire retardant and complies with 1988 Regulations.	N/A	No furniture allowed in the common areas.	-		
9	Other Significant Fire Hazards:					
9.1	Are there other significant fire hazards that are inadequately controlled?	No		•		
		Fire	e Protection Measures			
10	Means of Escape from Fire:					
10.1	Is it considered that the building is provided with reasonable means of escape in case of fire?	Yes	Upper floor maisonettes have a purpose built enclosed fire escape servicing 2 maisonettes each.			
10.2	Escape routes unobstructed and safe to use?	Yes		-		
10.3	Exits easily and immediately openable where necessary, without a key?	Yes	All exit doors are of the push bar, push pad or thumb turn type	-		
10.4	Reasonable distances of travel where there is a single/alternative direction of travel?	Yes	All escape routes are within permissible distances some extra signage installed during inspection by assessor.	-		
10.5	Escape routes lead to final exits and open in direction of escape where necessary?	Yes		ı		
10.6	Do failsafe's on locked exit doors function correctly?	Yes	Some needed minor attention (completed during the inspection) by the Assessor.			
	Is it considered that the building is provided with reasonable arrangements for means of escape for disabled people?	No	Ground floor areas only are suitable for disabled access/egress.	-		
	Measures to Limit Fire Spread and Develop	men	t:		•	
11.1	Is it considered that the compartmentation is of a reasonable standard?	Yes		ı		

-					1	1
11.2	Is there reasonable limitation of surface	w				
	finishes that might promote fire spread (walls,	Yes		•		
	floors, ceilings)?	•				
11.3	Are fire dampers/shutters provided in					
	ducts/refuse chutes to protect means of	A				
	escape against fire, smoke and combustion	N/A		' '		
	products?					
11.4	Compartmentation within roof spaces of a	A	No accessible roof spaces			
	satisfactory standard?	N/A	·	'		
11.5	Loft hatches fire resisting?	Α	Communal area roof hatch's are close fitting and			
	· ·	N/A	of 1hr fire rated steel construction.	'		
11.6	Fire stopping above cross-corridor					
	fire doors within suspended ceiling void of a	Yes				
	satisfactory standard	_				
11.7	Smoke Control Systems (AOV's)	A				
	Are records of annual testing available?	N/A		' '		
11.8	Roller shutter doors (fire resisting)	N/A		.		
	ζ,					
11.9	Do the external walls, windows, balconies etc	9 N		١.		
	pose a risk of significant fire spread?				L	
12	• •		de - construction, hinges, closure devices, intum	esce	nt/smoke s	eal condition,
	glazing systems and maximum gaps betwe	en d	oor and frame.			
12.1	Communal fire doors to FD30s standard and		All communal fire doors were found to be in good			
	in a serviceable condition,	Yes	condition and conforming to the latest British			
			Standard.			
12.2	"Fire door keep shut/locked" signage		Some signs were missing and were			
	displayed on both sides of all applicable	Yes	replaced/updated during the inspection.			
	doors.					
12.3	Hold open devices operate at the sounding of					
	the alarm and are in a serviceable condition	N/A				
		_				
13	Flat entrance doors (Internal Common Area	ıs)				
13.1	Do flat entrance doors open onto internal	es	If yes, see "Residents Front Doors Sheet"			
	escape routes?	Ϋ́		'		
14	Flats with a single direction of escape to a	sing	le escape stairway. (External Balcony)			
	· · · · · · · · · · · · · · · · · · ·		· · · · · · · · · · · · · · · · · · ·			

14.1	Do the flat entrance doors that open onto an		Accessed directly from open air at the top of the		
14.1	external balcony have to be passed during an	0	, , ,		
	·	No	escape stairwell enclosures.	'	
	escape?				
14.2	Are the separating walls between the flats				
	and the balcony floor that have to be passed	N/A		١.	
	during an escape, fire-resisting up to a height	Z			
	of 1.1m?				
	Emergency Escape Lighting:				
15.1	Is the emergency lighting correctly specified	Se	Non-maintained emergency lighting is installed	١.	
	and installed as per BS 5266-1:2016	×	within all escape routes	' '	
15.2	Are all emergency lighting units in good	S	All emergency lights fixed to the ceiling and walls.		
	condition and securely fixed to walls/ceilings	Yes		'	
15.9	Are records of monthly testing available?	S	Annual test certs uploaded to M Files		
.0.0	7 to 1000 to 11 monthly toothing a valuable 1	Yes	7 militaar toot oorto aprodada to mir iloo	'	
15.10	Are records of annual testing available?	es	Annual test certs uploaded to M Files-	١.	
		>	Maintenance program in place	•	
	Fire Safety Signs and Notices:				
16.1	Are the correct Fire Action/Advice notices		Signage checked and updated during inspection		
	displayed in prominent locations within the	Yes			
	common areas?				
16.3	Directional fire escape signage in place and	es	Signage checked and updated during inspection	١,	
	adequate?	Υ,			
16.4	Is there a suitable LIFT sign i.e. do not use in	N/A		١,	
	case of fire.	Z			
	Means of giving Warning in case of Fire:				
17.1	Is the fire detection and warning system	(0	All flats have smoke detection to LD3 standard.		
	appropriate for the occupancy and fire risk?	Yes	An additional heat detector is located in the flats.	٠.	
		,			
17.2	Is the fire detection and warning system	4			
	correctly specified and installed as per BS	N/A		٠.	
	5839-1:2017				

	Is the fire detection and warning system maintained/tested and all certificates saved on file. (BS 5839-1:2017)	A/N		ı	
17.4	Are there heat detectors located in the Kitchen, Boiler, Plant Room and Laundry?	N/A			
17.5	Is the fire alarm panel remotely monitored, and if so are there records of regular testing?	N/A			
17.6	Are smoke/heat detectors within General Needs flats subject to an annual inspection and the results recorded on an in date Landlord Gas Safety Record (LGSR)	A/N	Leasehold property – Accent not responsible for the testing of smoke/heat detection within flats	ı	
18	Fire Extinguishing Equipment:				
	Portable fire extinguishers - appropriate type/number/position?	N/A	No Fire Extinguishers on site.		
18.2	Correct signage displayed by each fire extinguisher?	N/A			
18.3	Fire blanket in communal kitchen, secured to the wall, complete with signage?	N/A		-	
18.4	Hose Reels - fitted, maintained?	N/A	None fitted		
18.5	Dry/wet risers - Full access to all inlet/outlet boxes. All inlet/outlets secured and/or securing straps fitted to outlet valves?	N/A	None fitted		
18.6	Records available of fire fighting equipment servicing within past 12 months	N/A			
19		N	lanagement of Fire Safety		
	Are there suitable arrangements for summoning the fire service?	Yes	It is the responsibility of our customers to raise the alarm and call the Emergency Services.		
19.2	Do relevant staff carry out regular fire safety checks	Yes	Regular inspections are made by the Customer Partner and any works orders are raised		

19.3	Sheltered Schemes & Regional Offices - Are there sufficient number of qualified Fire wardens.	N/A		-	
19.4	Offices - Are there suitable arrangements for ensuring the premises are evacuated?	N/A		-	
19.5	Offices - Are there suitable arrangements for evacuating disabled people?	N/A		-	
19.6	Offices - Are there suitable arrangements for meeting the fire service on arrival and providing relevant information?	Y/N		-	
19.7	Offices/IL Schemes - Is there a suitable assembly point?	N/A		-	
19.8	Offices - Are fire drills carried out at appropriate intervals?	N/A		-	
20	Evacuation Policy				
20.1	Taking the findings of the FRA into account, is the evacuation policy appropriate for the scheme?	Yes	Stay put (delayed) evacuation policy in operation for residents within their flats. Residents instructed to fully evacuate if they are in a communal area.	-	

Residents Front Doors

Tutsham Court

01/11/2023

Flat entrance doors to FD30s specification (Inspection to include - Door condition, construction, closure devices, intumescent/smoke seal condition, glazing systems, fire rated letterplate, door furniture and maximum gaps between door and frame/threshold.

Flat No.	Access Gained	Asset No.	Observation/Comments / Actions Required	Risk Rating	Completion Date	Referred To:
2	No		Due to the location and configuration of the maisonettes entrance door, a fire	-		
			door is not required on this property.			
4	No		Due to the location and configuration of the maisonettes entrance door, a fire	-		
			door is not required on this property.			
6	No		Due to the location and configuration of the maisonettes entrance door, a fire	-		
			door is not required on this property.			
8	No		Due to the location and configuration of the maisonettes entrance door, a fire	-		
			door is not required on this property.			
10	No		Due to the location and configuration of the maisonettes entrance door, a fire	-		
			door is not required on this property.			
12	No		Due to the location and configuration of the maisonettes entrance door, a fire	-		
			door is not required on this property.			
14	No		Due to the location and configuration of the maisonettes entrance door, a fire	-		
			door is not required on this property.			
16	No		Due to the location and configuration of the maisonettes entrance door, a fire	-		
			door is not required on this property.			
18	No		Due to the location and configuration of the maisonettes entrance door, a fire	-		
			door is not required on this property.			
20	No		Due to the location and configuration of the maisonettes entrance door, a fire	-		
			door is not required on this property.			

Photographs - Fire 01/11/2023 Tutsham Court



Photo No. 1

Observation - Notice board showing evacuation policy .




Photo No. 2

Observation - Electrical cupboard in all blocks compromised by items being stored in front of it. Doors also been left open.

Photographs - Fire				
01/11/2023	Tutsham Court			




Photo No. 3

Observation - FD30s leading to the external balcony.



Photo No. 4


Observation - Satisfactory location and condition of bin area

Photographs - Fire			
01/11/2023	Tutsham Court		



Photo No. 5

Observation- Some items are being stored on the balcony.



6. Risk Calculator - Fire

The following risk estimator is based on the general health and safety risk level estimator contained within BS 8800: 1996. Guide to occupational health and safety management systems.

1. Taking into account the fire prevention measures observed at the time of this risk assessment, it is considered that the hazard from the fire (the probability of ignition) at this building is:

(please insert x below)

LOW MEDIUM X HIGH

2. Taking into account the nature of the building, the occupants, the fire protection afforded and any procedural arrangements observed at the time of the assessment, it is considered that the consequences for life safety in the event of a fire would be:

(please insert x below)

The definition of the above terms is as follows:

FRA Review Frequency

MINOR	Outbreak of fire is unlikely to result in serious injury or death of any occupant				
	(other than the occupant sleeping in a bedroom in which a fire occurs).				
MAJOR	An outbreak of fire could result in injury of one or more occupants, but is unlikely				
	to lead to fatalities.				
CRITICAL	There is significant potential for serious injury or death of one or more occupants.				

3. The above estimates are then read into the following matrix table to give the overall risk level for the site:

Fire Hazard	Minor	Major	Critical
Low	Trivial	Tolerable	Moderate
Medium	Tolerable	Moderate	Substantial
High	Moderate	Substantial	Intolerable

When the level of risk is established, the action level can be read from the table below:

Risk Level	Guide to actions and appropriate timescales
Trivial	No action is required
	Efforts should be made to reduce the risk level and this should be carried out within the specified time periods.
Substantial	Considerable resources may have to be allocated to reduce the risk level. It may be necessary to limit the occupation of some parts until urgent remedial action is
Intolerable	The building (or the relevant area) should not be occupied until the risk is reduced.

Action Plan - Fire								
Tutsham Court			01/11/2023					
Medium								
Potential area of fire risk Required		Risk Rating	Completion Date	Referred To:	Task ID No.			
Fire Hazards								
Electrical Sources of Ignition: Electrical Installation within common areas (Fixed Wiring, sockets, switches, light fittings) - any signs of obvious damage	All common area sockets and fittings in a satisfactory condition at the time of inspection.But Items are being stored next to these cupboards restricting access to the Fuse box. Doors also left open.	Med	01/12/23	Partnership Manager 1				

Action Plan - Fire Page 17 of 18

Action Plan - Residents Front Doors						
Tutsham Court			01/11/2023			
Flat No.	No. Asset Observation/Comments / Actions Required		Risk Rating	Completion Date	Referred To:	Task ID No.
		NO ACTIONS RAISED	-			